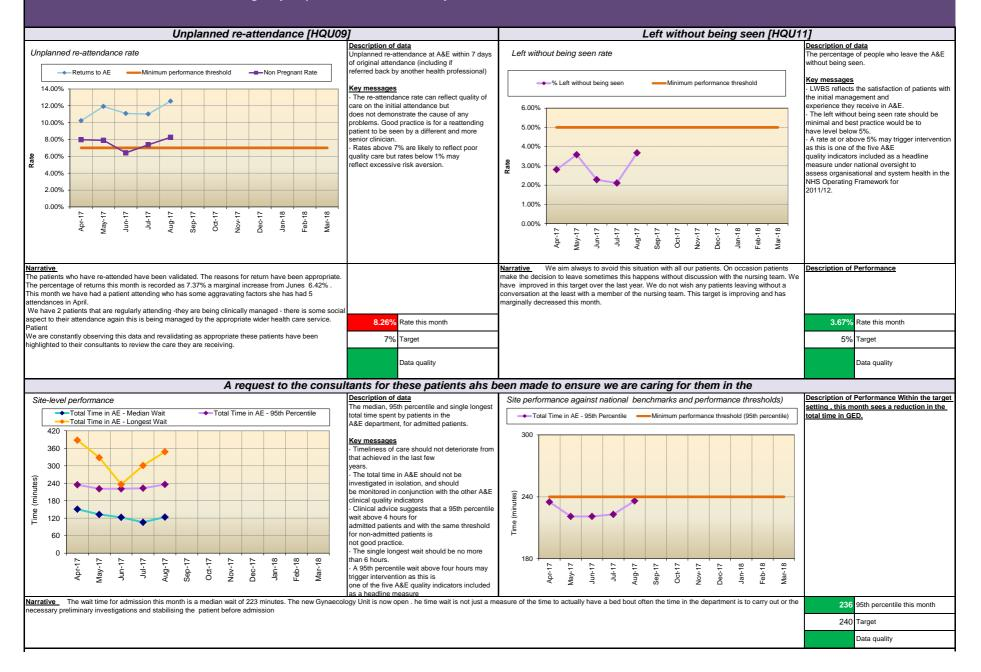
## LIVERPOOL WOMEN'S HOSPITAL NHS FOUDATION TRUST 2017/18

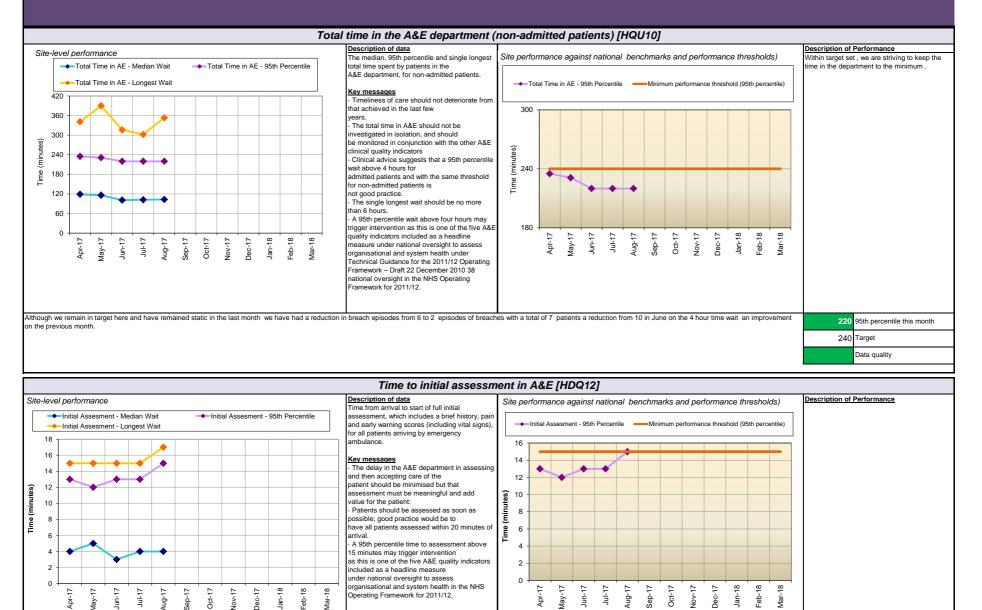
## Accident & Emergency Department Clinical Quality Indicators

#### JULY 2017



# LIVERPOOL WOMEN'S HOSPITAL NHS FOUDATION TRUST 2017/18 Accident & Emergency Department Clinical Quality Indicators

## **JULY 2017**



Jul-1

P

priority.

-binv

,-Oec

Var-

We have met the target and seen a time reduction, 95% of the patients had the initial assessment in 13 minutes and under. This is below the threshold of 15 minutes. We plan our allocation of staff to ensure that the initial review is of the highest

Dec.

Jan-

-ep-

/ar-

15 95th percentile this month

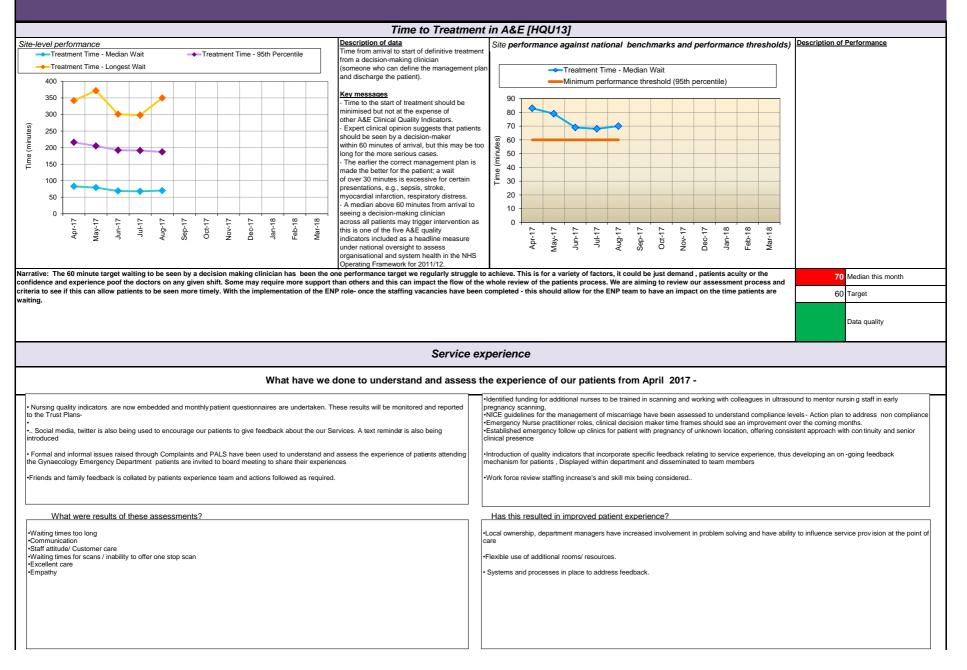
15 Target Data quality

-6n∀

# LIVERPOOL WOMEN'S HOSPITAL NHS FOUDATION TRUST 2017/18

#### Accident & Emergency Department Clinical Quality Indicators

## JULY 2017



#### Liverpool Women's NHS Foundation Trust Accident & Emergency Department Clinical Quality Indicators Overview This dashboard presents a comprehensive and balanced view of the care delivered by our A&E department, and reflects the experience and safety of our patients and the effectiveness of the care they receive. These indicators will support patient expectations of high guality A&E services and allow our department to demonstrate our ambition to deliver consistently excellent services which are continuously improving. General Information LIVERPOOL WOMEN'S NHS FOUNDATION TRUST A&E site name and organization code Type 2 (Specialist) A&E site type Hayley McCabe, Ext 4213 Contact details for further information August 2017 - The time period the data in the dashboard relate to Summary of performance - August 2017 **Consultant Sign-off** Total time in A&E Initial Assessment Treatment 95% of patients not requiring admission to hospital waited under 220 minutes 95% of patients 95% of patients NOT APPLICABLE TO OUR from arrival to departure (threshold 240 waited under 15 On average, patients waited under 221 TRUST minutes) waited 70 minutes minutes from minutes from arrival to initial from arrival to Patient arrival to departure treatment (threshold assessment arrives at (threshold 240 95% of patients who needed admission (threshold 15 60 minutes) minutes) to hospital waited under 236 minutes minutes) **Ambulatory Care** from arrival to departure (threshold 240 minutes) Left without being seen Legend NOT APPLICABLE TO OUR Successfully meets performance threshold TRUST 3.67% of Re-attendance attendances this Does not meet threshold month left the department before 0% of attendances being seen this month were (threshold 5%) unplanned reattendances (threshold 5%) Service Experience A greater emphasis on sharing the experiences of our patients has ensured that both the departmental staff and excutive board are able to hear our patients experiences of using the gynaecology department emergency service. In sharing their experiences, patients have enabled the whole team to reflect and prioritise actions to improve the patient experience. Trust representatives are also working closely with collegues in primary care, to combine efforts to provide a more seamless service. High volumes of telephone calls have been identified as an issue and we commenced a new call handling service to improve the experience of those whom contact us for telephone advice. This activity is now evidenced and delivered by registered nurses, this does N.B. Information on Service Experience and Ambulatory Care are collected on a quarterly basis; information on Consultant Sign Off is collected on a six-monthly basis

For further information on performance for individual indicators, please view the main dashboard