

Staffing Report - Gynaecology

February 2017

11.40

44.40

Last updated: 09/04/2017

9/04/2017 at 13:57

at 1

 Funded WTE
 Registered
 39.00

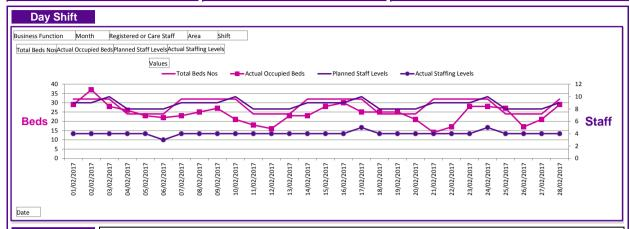
 Unregistered
 15.00

 Total
 54.00

Current WTE Registered Unregistered Total

Number of shifts lost to Sickness Absence

Registered 17
Unregistered 5
Total 22

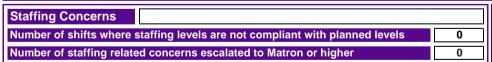


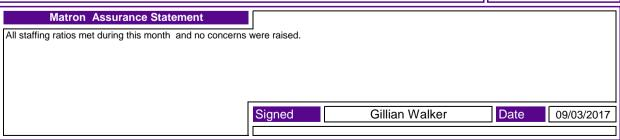
Narrative

Gynae Ward has 35 beds that specialise in gynaecology, providing planned medical and surgical care in addition to unplanned gynaecological emergency admissions and complex oncology surgery, palliatve care, End of life care and symptom control. During the month of February, the staffing to patient ratio of 1:8 was not exceeded during day shifts, The team were supported by the HDU nurses when appropriate, HCA's and Assistant Practitioners. The team are also supported by the ward managers who provide visible leadership, acting as over arching shift leader.



Gynae Ward has 35 beds that specialise in gynaecology, providing planned medical and surgical care in addition to unplanned gynaecological emergency admissions and complex oncology surgery, palliatve care, End of life care and symptom control. During the month of February, the staffing to patient ratio of 1:8 was not exceeded during day shifts, The team were supported by the HDU nurses when appropriate, HCA's and Assistant Practitioners. The team are also supported by the ward managers who provide visible leadership, acting as over arching shift leader.





Key	
Beds Total	The total number of beds allocated or available to the ward
Beds Occupied	Of the total beds, the number that have a patient in the bed
WTE Funded	WTE stands for Whole Time Equivalent. Funded WTE is the number of staff that is planned to be on a shift at any one time.
WTE Actual	Of the Funded WTE, the actual staffing level for the shift.
Registered	A Registered Nurse is one whom has qualified to practice as a nurse and is registered as such with the Royal college of Nursing or Royal College of Midwives
Unregistered	Unregistered staff are care staff that assist nurses with the day to day care of patients
	Beds Occupied WTE Funded WTE Actual Registered