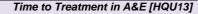
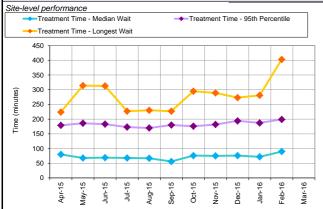


# LIVERPOOL WOMEN'S HOSPITAL NHS FOUDATION TRUST 2015/16 **Accident & Emergency Department Clinical Quality Indicators**

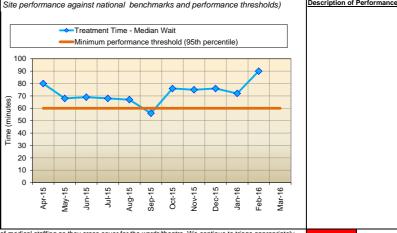




Description of data Time from arrival to start of definitive treatmen from a decision-making clinician (someone who can define the management plan and discharge the patient).

#### Key messages

Time to the start of treatment should be minimised but not at the expense of other A&E Clinical Quality Indicators. Expert clinical opinion suggests that patients should be seen by a decision-maker within 60 minutes of arrival, but this may be too long for the more serious cases. The earlier the correct management plan is made the better for the natient: a wait of over 30 minutes is excessive for certain presentations, e.g., sepsis, stroke, myocardial infarction, respiratory distress. A median above 60 minutes from arrival to seeing a decision-making clinician across all patients may trigger intervention as this is one of the five A&E quality indicators included as a headline measure under national oversight to assess organisational and system health in the NHS Operating Framework for 2011/12.



Median this month 60 Target Data quality

Description of Performance

Narrative: Wait times can be affected by the number of urgent cases, complexity of other cases in the department at the time, peaks in activity, depletion of medical staffing as they cross cover for the wards/theatre. We continue to triage appropriately and expedite urgent cases that require immediate attention. This remains a target that is difficult to achieve particularly out of hours when medical cover is often redeployed to cover other out of hours care needs of patients in other departments. 3 staff are in development to become Emergency Nurse practitioners. Part of this is to have patients seen by a nurse if appropriate, once the competencies are achieved this will enhance the number of clinical decision makers within the department and should reduce the median wait time. This however will take a period of months training to be undertaken. There have been no clinical Consultant sessions in the department for over a year due to other organisational requirements. Recently a post has been recruited to that will have some emergency care element.

# Service experience

## What have we done to understand and assess the experience of our patients from April 2015 - December 2015

· Nursing quality indicators are now embedded and monthly patient questionnaires are undertaken. . Display boards are now in place in the department to share feedback.

These results will be monitored and reported to the Trust Plans-

•Action Plans will be generated by the department Manager and the GED team to address any deficits.

Friends and Family questions are being asked and results are now available and published for GED

.We are actively promoting feedback

. Social media, twitter is also being used to encourage our patients to give feedback about the our Services. A text reminderis also being

· Formal and informal issues raised through Complaints and PALS have been used to understand and assess the experience of patients attending the Gynaecology Emergency Department, patients are invited to board meeting to share their experiences

•Patient Stories continue to be shared with the Board and departmental staff and we are working closely with patients who are sharing their experiences, recordings of patients experiences are with consent being utilised to widen opportunities to learn from feedback

#### What were results of these assessments?

Waiting times too long

Communication

•Staff attitude/ Customer care

•Waiting times for scans / inability to offer one stop scan

Identified funding for additional nurses to be trained in scanning and working with colleagues in ultrasound to mentor nursing staff in early pregnancy scanning, Two additional members of our team have completed competencies -additional service extension is being considered. •NICE guidelines for the management of miscarriage have been assessed to understand compliance levels - Action plan to address non compliance

•Established emergency follow up clinics for patient with pregnancy of unknown location, offering consistent approach with continuity and senior

•Introduction of quality indicators that incorporate specific feedback relating to service experience, thus developing an on-going feedback mechanism for patients, Displayed within department and disseminated to team members

•Relocation to a newly developed Emergency department .Designs and furnishings have been installed taking feedback from pati ents into consideration

·Local quality meeting is ensuring robust cascading of information, promoting opportunities to learn lessons.

Work force review staffing increase in place.

Staff development roles to improve the time management of the patients.

## Has this resulted in improved patient experience?

\*Local ownership, department managers have increased involvement in problem solving and have ability to influence service prov ision at the point of

•Flexible use of additional rooms/ resources

•Meaningful measurements in place, enabling benchmarking across Trust and Month on Month performance

systems and processes in place to address feedback.

\*Department relocation, investment in facilities, new reception area with privacy area, increased rooms, improved waiting are a and accessibility to refreshments/ facilities

#### **Liverpool Women's NHS Foundation Trust Accident & Emergency Department Clinical Quality Indicators** Overview This dashboard presents a comprehensive and balanced view of the care delivered by our A&E department, and reflects the experience and safety of our patients and the effectiveness of the care they receive. These indicators will support patient expectations of high quality A&E services and allow our department to demonstrate our ambition to deliver consistently excellent services which are continuously improving. General Information LIVERPOOL WOMEN'S NHS FOUNDATION TRUST A&E site name and organization code A&E site type Type 2 (Specialist) Hayley McCabe, Ext 4213 Contact details for further information February 2016 - The time period the data in the dashboard relate to Summary of performance - February 2016 **Consultant Sign-off** Treatment Total time in A&E Initial Assessment 95% of patients not requiring admission to hospital waited under 229 minutes 95% of patients On average, 95% of patients from arrival to departure (threshold 240 NOT APPLICABLE TO OUR waited under 12 patients waited 90 waited under 228 **TRUST** minutes) minutes from minutes from minutes from arrival arrival to initial Patient arrival to departure to treatment assessment arrives at (threshold 240 (threshold 60 95% of patients who needed admission (threshold 15 minutes) minutes) to hospital waited under 225 minutes minutes) **Ambulatory Care** from arrival to departure (threshold 240 minutes) Left without being seen Legend NOT APPLICABLE TO OUR Successfully meets performance threshold **TRUST** 3.74181% of Re-attendance attendances this Does not meet threshold month left the department before 0% of attendances being seen this month were (threshold 5%) unplanned reattendances (threshold 5%) Service Experience A greater emphasis on sharing the experiences of our patients has ensured that both the departmental staff and excutive board are able to hear our patients experiences of using the gynaecology department emergency service. In sharing their experiences, patients have enabled the whole team to reflect and prioritise actions to improve the patient experience. Trust representatives are also working closely with collegues in primary care, to combine efforts to provide a more seamless service. High volumes of telephone calls have been identified as an issue and we are commencing a new call handling service to improve the experience of those whom contact us for telephone advice, this will also assist departmental staff, and their time will be dedicated to

For further information on performance for individual indicators, please view the

main dashboard

N.B. Information on Service Experience and Ambulatory Care are collected on a quarterly basis; information on Consultant Sign Off is collected on a six-monthly basis